

RENAULT TRAFIC



designed for efficiency

Available in 2 lengths and a choice of van or crew cab, Renault Trafic can be customised to meet your needs.



Office on wheels, connectivity with smartphone replication, on-board comfort, loading length and volume – everything has been optimised.

advanced driver assistance systems	4.15 m loading length*	6.7m³ of loading volume*
2.5-tonne towing capacity*	84 litres of storage space*	manual or automatic

^{*} depending on version.

gearbox

interactive menu 🖑

01. design

02. loading

03. crew versions

04. interior experience

05. advanced driver assistance systems

06. customisation

07. dimensions and volumes

designed to make your life easier

The exterior design of Renault Trafic is functional, dynamic and elegant. With impressive technology, advanced safety features, and a practical and comfortable cabin, Trafic is your perfect mobile office.

The 100% LED C-shaped headlamps allow for better night vision.



optimal loading space

With a best-in-class loading length of 4.15 m⁽¹⁾ using the ingenious load-through flap⁽¹⁾ under the passenger bench seat and up to 2.5-tonne* towing capacity, nothing stops Renault Trafic.



under the passenger bench seat⁽¹⁾

4.15 m loading length thanks to the load-through flap

means you have plenty of space for everything you need: tools, supplies, bulky items, rubble, and more.

The loading volume of up to 6.7 m³



16 anchoring points.

lights in the loading area and up to



under the passenger bench seat.

(2) one light on crew versions.

* 2.5-tonne towing on MT diesel versions

(1) 4.15m load length and 6.7m³ cargo bay volume on LWB Premium version thanks to load-through flap

5

2.0 coming coving on with allocal variations.

maximum versatility


Renault Trafic crew versions can carry up to 6 people. Transport your whole team when you need all of them for your projects.




crew lifestyle

be folded forward, freeing up space in the cargo area. Make use of the space in different ways, and transform the rear into a ready to use workshop.

The seats on Trafic Crew Pro can





crew versions are available with diesel motor only

take your office with you

Equipped with a mobile office*
layout, Renault Trafic has everything
you need: its wide central seat
folds down so you can put a tablet,
a computer or even its integrated
A4 document holder on it.

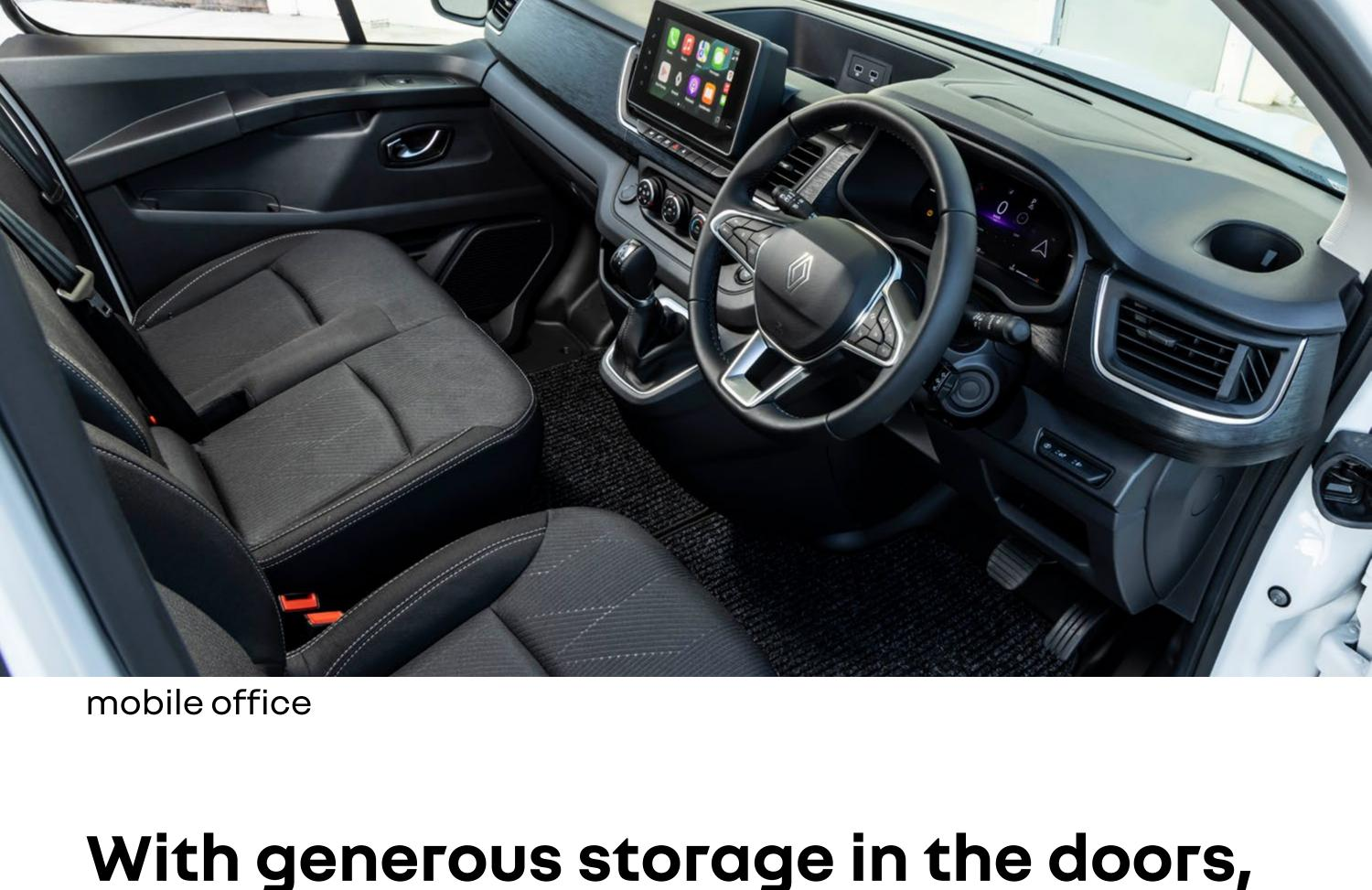


folders or computer

Comfort is guaranteed with its

mobile office*: back of the central folding seat designed to hold your

lumbar-adjustable driver's seat. It also offers a substantial 84 litres* of cabin storage space.



on the dashboard, and even under the passenger bench seat, your belongings can be easily organised!



* depending on version.

integrated connectivity

Stay connected with the intuitive 8" easy link multimedia system.



8" easy link multimedia system

Customise your driving experience and make the most of the easy link system through the 8" central touch screen; you can also connect your smartphone with wireless mirroring via Bluetooth^(R), Android AutoTM or Apple CarplayTM.



wheless smartphone charger"



Apple CarPlay™ wireless smartphone mirroring

^{*} standard on Premium and Lifestyle versions. Android Auto™ is a trademark of Google Inc. Apple CarPlay™ is a trademark of Apple Inc.





advanced driver assistance systems

Renault Trafic is equipped with a suite of innovative advanced driver assistance systems earning an ANCAP Gold' van safety comparison rating.




"zoning" function

For independently locking or unlocking either the front doors or the loading area.




airbags

Front and side airbags protect the driver and passengers against violent impacts.




lane departure warning

Warns the driver if the vehicle is approaching or drifting into another lane without intending to (without first activating the indicator).



active emergency braking system Standard across the range, this


system is able to detect both moving and stationary vehicles, as well as pedestrians and cyclists. The driver is warned via a visual and audible alert, if the driver doesn't brake or doesn't brake hard enough the system supports with braking.




This system warns the drivers of

vehicles in their blind spot, helping avoid collisions. Standard on Premium and Lifestyle,

optional on Pro.



Radar sensors facilitate your manoeuvres by warning you with audio and visual signals when there are any obstacles around you.



driver attention alert

This system analyses the driver's behaviour and warns of any risk of fatigue. If excessive fatigue is detected, the system recommends the driver to take a break with a visual and audible message on the instrument panel.



activation

This system works using a camera positioned at the top of the windscreen. The camera analyses the light flows based on lighting and traffic conditions.

driver assistance systems traffic sign recognition and overspeed

- prevention
- automatic high/low beam headlight activation

park assist systems

For more information refer to ANCAP website.

-parking sensors and rear camera -"zoning" function

safety assistance airbags

- ·blind spot warning driver attention alert
- · lane departure warning
- active emergency braking system

^Tested 2024. Applies to vehicles built from November 2024 onwards.

configure

COLOUTS



cumulus blue (s)



urban grey (s)



glacier white (s)



comet grey (m)



highland grey (m)



jet black (m)



carmin red (m)

s: solid paint. m: metallic paint. photos not contractually binding.



interior trims



Рго

- dark cloth seat upholstery
 driver and passenger front & side curtain airbags
 8" easy link touchscreen with Apple Carplay® and Android Auto® wireless smartphone replication



Premium

- premium cloth upholstery7" colour driver display
- · wireless smartphone charger



Lifestyle (crew area)


- -3 rear seats with 2 armrests & under seat storage
- ISOFIX child seat anchorage points on rear outermost seats
 rear opening windows and sunblinds

Images shown for guidance purposes only. Actual specification may differ.




view specifications here

upholstery



dark cloth upholstery Standard on Pro



premium cloth upholstery Standard on Premium and Lifestyle

wheels



16" steel wheels standard on Pro and Premium



16" steel wheels - large hubcap standard on Crew Pro



17" alloy wheels standard on Lifestyle, optional on Premium

accessories



roof rack and ladder





trafic rubber floor mats

Keep your vehicle's passenger compartment clean day after day, construction after construction, delivery after delivery. Go for these ultra-resistant floor mats that are easy to install and clean.

13



diesel motor

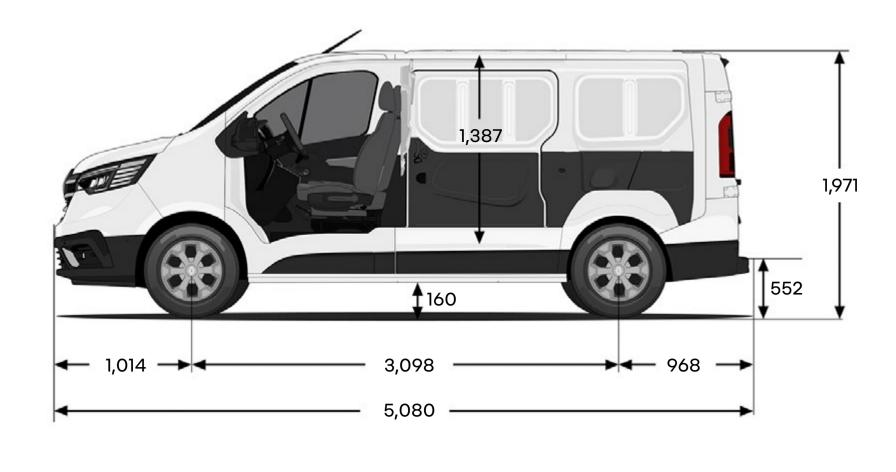
SWB Pro 2.0L Diesel 125kW MT	LWB Pro 2.0L Diesel 125kW MT	SWB Pro 2.0L Diesel 125kW AT	LWB Pro 2.0L Diesel 125kW AT	LWB Crew Pro 2.0L Diesel 125kW AT	SWB Premium 2.0L Diesel 125kW AT	LWB Premium 2.0L Diesel 125kW AT	LWB Crew Lifestyle 2.0L Diesel 125kW AT
			Engine & T	ransmission			
			Ty	ype			
			2.0L	Diesel			
			Capac	city (cc)			
			19	997			
			Number of cy	linders/valves			
			4	/16			
			Bore x st	roke (mm)			
			85	x 88			
			Maximum po	wer (kw @rpm)			
			125/	3,500			
			Maximum tore	que (Nm @rpm)			
			380 @	⊇ 1,500			
			Fue	ltype			
			Die	esel			
			Trans	mission			
6-speed	l manual		(6-speed dual-cl	utch automati	С	
			Driven	wheels			
			Fr	ont			
			Fuel cons	sumption^			
			Emission	standard			
			Eυ	го 5			
			Combined c	yle (L/100km)			
7	.2			6	.5		
			CO ² emiss	ions (g/km)			
18	38			17	71		
			Extra-urban c	cycle (L/100km)			
5	.9			C	5		
			Urban cyc	le (L/100km)			
9	.3			7.	4		
			Fuelt	ank (L)			
			8	30			

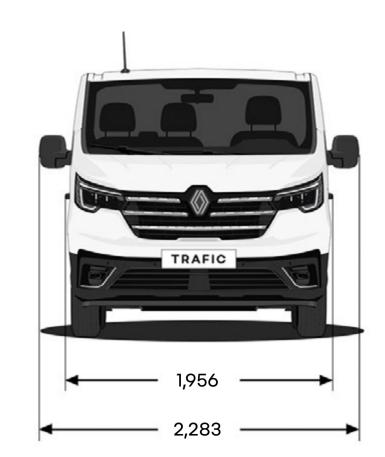
^ Vehicle tested in accordance with ADR 81/02 based on combined cycle (city/highway). Actual fuel consumption & CO2 emissions depend on factors such as traffic conditions, vehicle condition & how you drive.

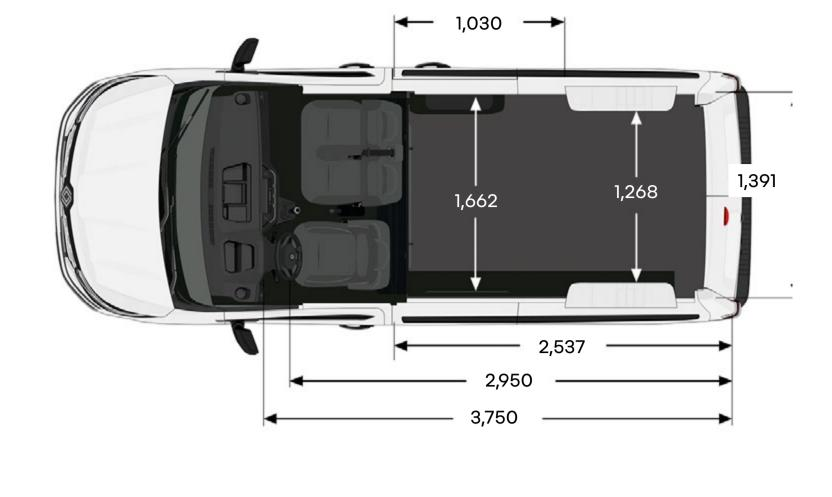


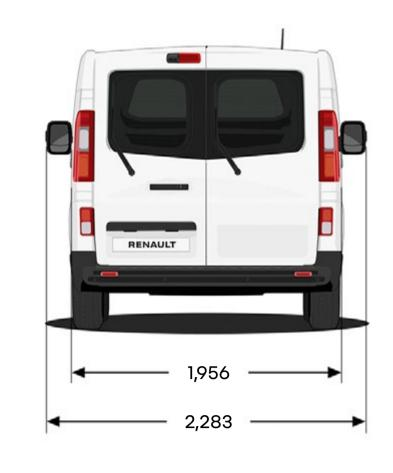
view specifications here

SWB L1H1 van





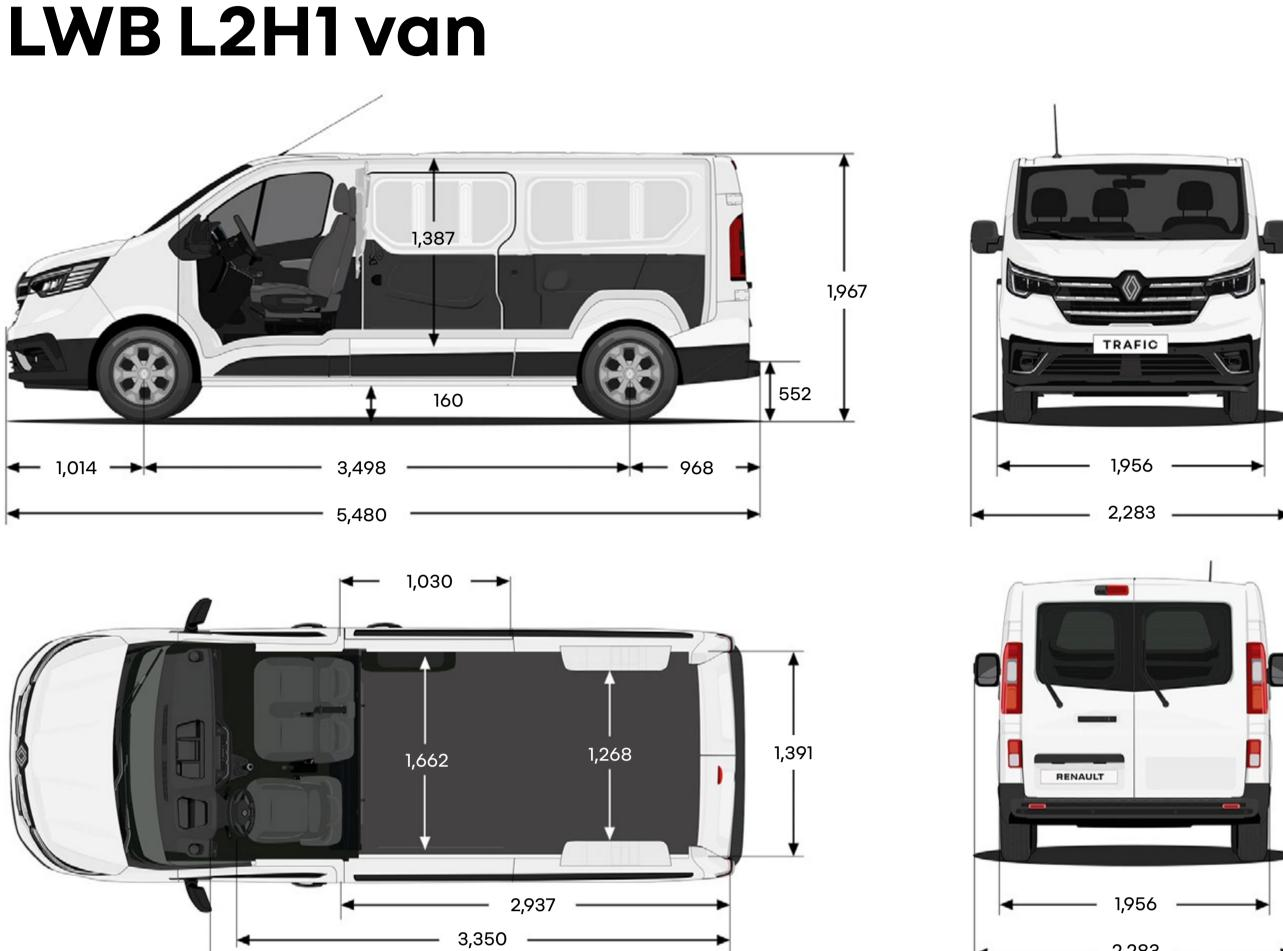




2,283

loading area

cargo bay load volume (without/with load-through flap - m³)	5.65/5.8
cargo bay length (without/with load-through flap - mm)	2,537/3,750
cargo bay width between wheel arches (mm)	1,268



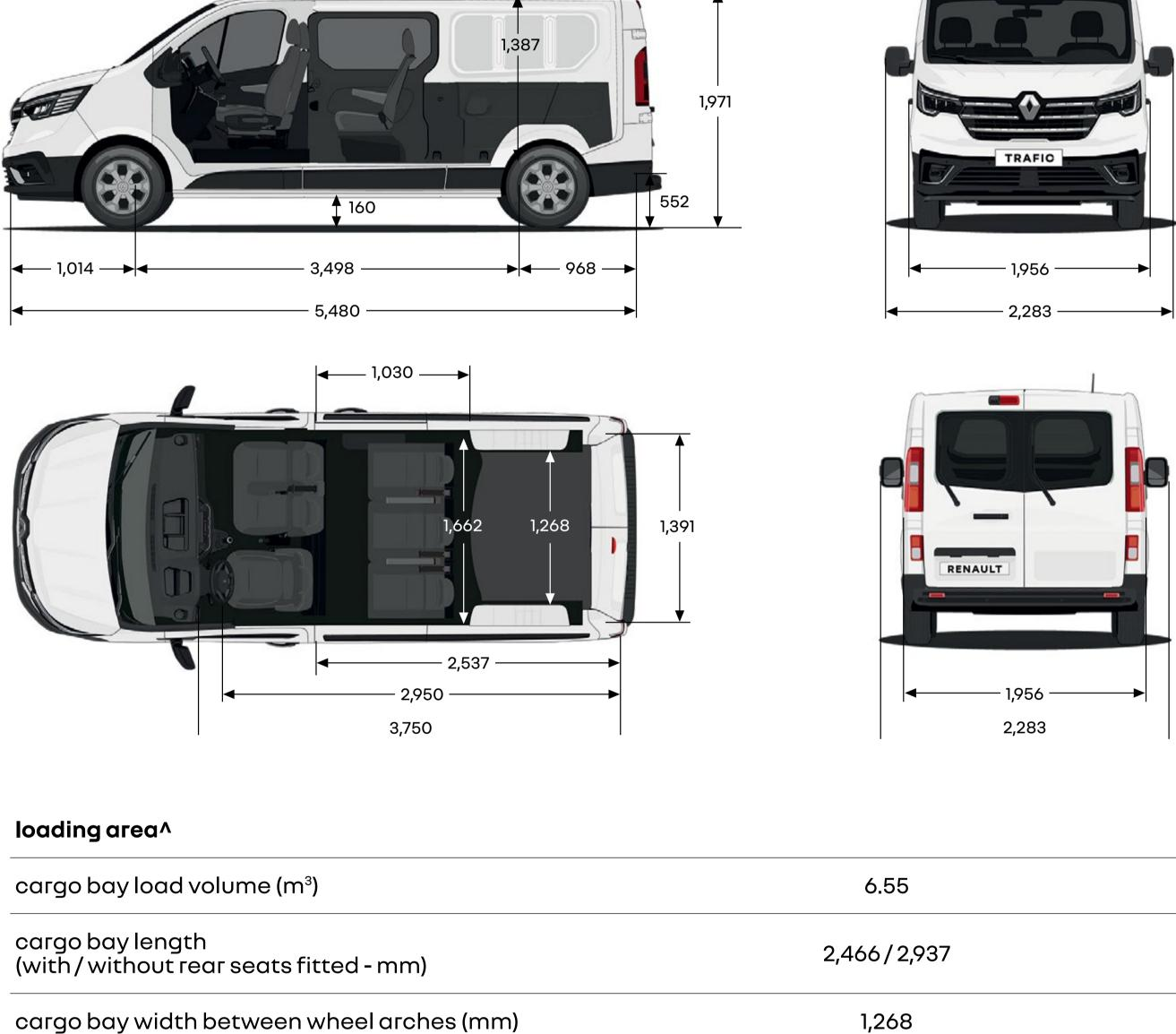
cargo bay load volume

loading area

oad-through flap - mm)	(without/with load-through flap - m³)	6.55/6.7	
h between wheel arches (mm) 1,268	cargo bay length (without/with load-through flap - mm)	2,937 / 4,150	
	cargo bay width between wheel arches (mm)	1,268	
	cargo bay width between wheel arches (mm)	1,268	

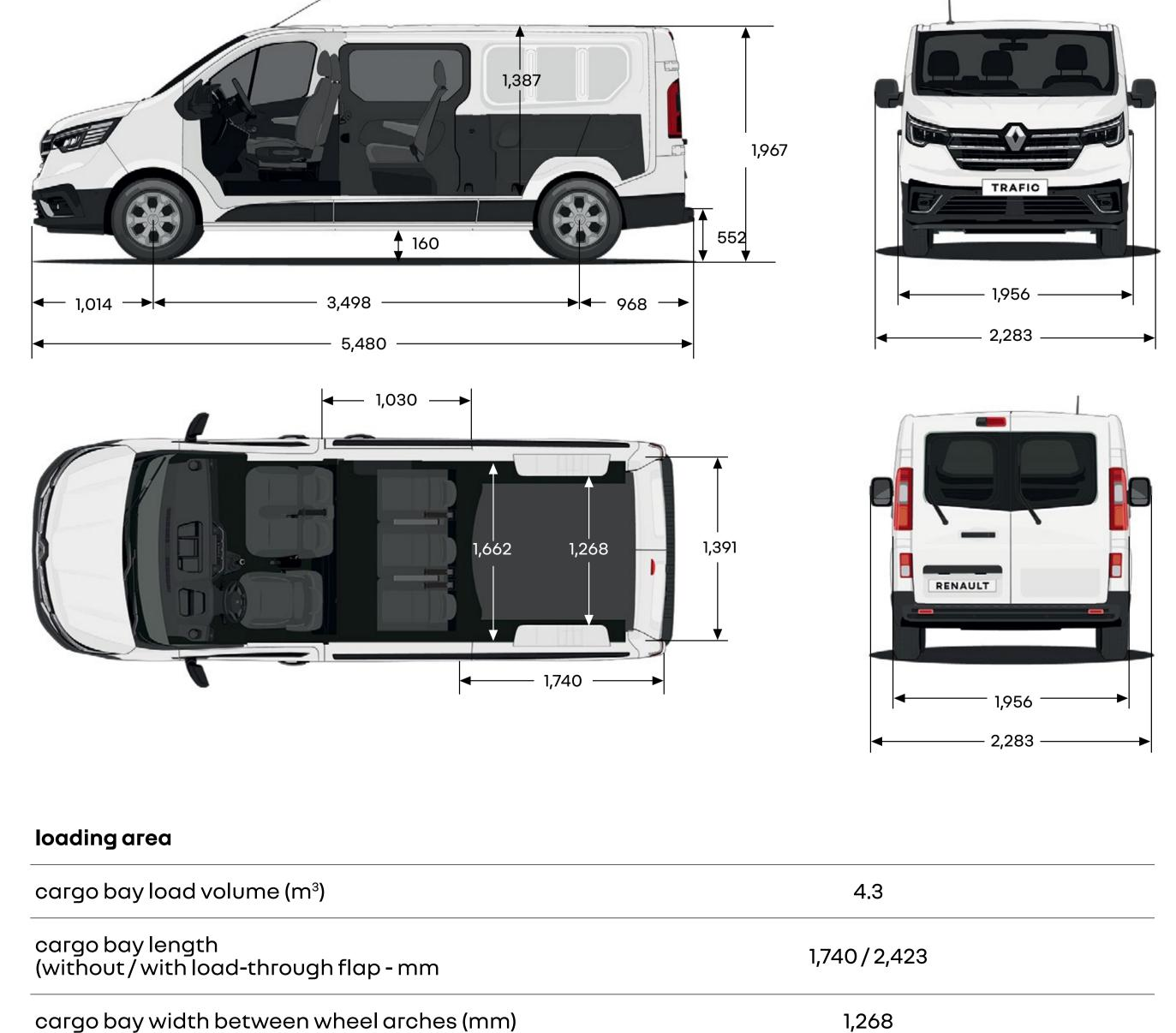
4,150

L2H1 crew pro



1,268

^ load volume with rear seats removed



15

technical images shown for guidance purposes only. load-through flap on Premium and Lifestyle versions only.



L2H1 crew lifestyle



For more information, call 1800 009 008 or visit www.renault.com.au. Details are correct for MY25 variants at the time of publication and are subject to change. Vehicles depicted in this brochure are overseas models and are shown for illustration purposes only; Australian vehicles may differ in features, specifications, equipment, accessories and/or colour. RVDA Pty Ltd reserves the right to discontinue or change its models at its discretion and without prior notice, including features, specifications, equipment, accessories available and colour. The colours in the photographs may vary from actual colours. Please consult your Renault dealer for the latest information on models, features, specifications, prices, options and availability. Publication date - June 2025. RVDA Pty Ltd, 2A Hill Road, Lidcombe NSW 2141. REN1472











configure and order →)